**CUSTOMER PRINT** 

SF8382-XPG-5XX

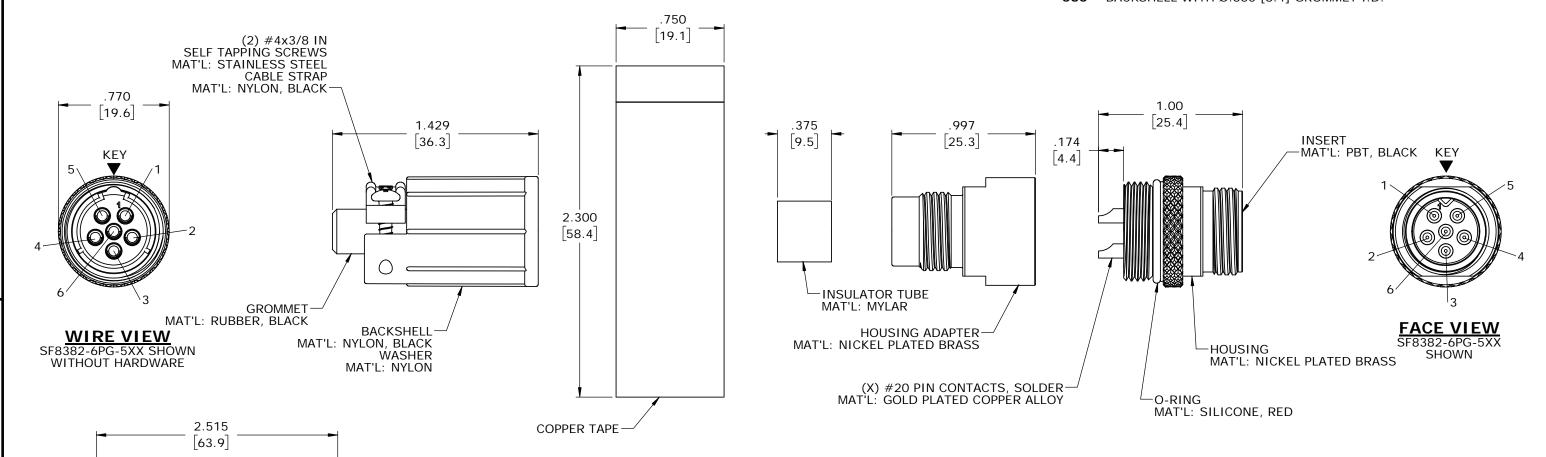
1. FINISHED ASSEMBLIES AND LOOSE PARTS BAGGED.

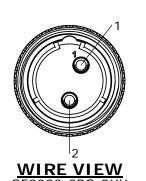
2. LABEL WITH CONXALL PART NUMBER, DATE CODE AND P/N BARCODE PLACED ON BAG
3. SEE DRAWING HPSFMISTD FOR HOLE PATTERNS
4. FOR FIELD INSTALLATION, SEE INSTRUCTION SHEET 2 OF 2.

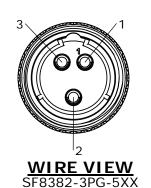
5. ALL DIMENSIONS ARE REFERENCE EXCEPT THOSE WITH A TOLERANCE

ASSEMBLY P/N	NO. OF CONTACT
SF8382-2PG-5XX	(2) #16
SF8382-3PG-5XX	(3) #16
SF8382-4PG-5XX	(4) #16
SF8382-5PG-5XX	(5) #16
SF8382-6PG-5XX	(6) #16

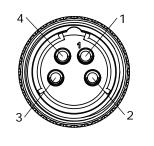
**520** = BACKSHELL WITH  $\emptyset$ .220 [5.6] GROMMET I.D.— **530** = BACKSHELL WITH  $\emptyset$ .330 [8.4] GROMMET I.D.





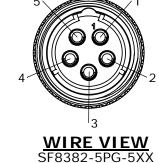


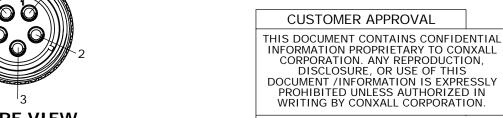
**ASSEMBLED VIEW** FOR CUSTOMER REFERENCE ONLY



**WIRE VIEW** 

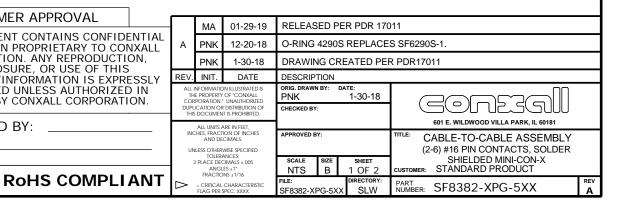
SF8382-4PG-5XX





APPROVED BY:

DATE:



DIMENSIONS IN BRACKETS [] ARE IN MILLIMETERS

