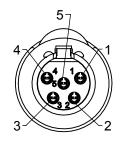
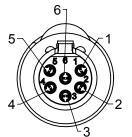


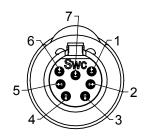
TA4FS SERIES 4 PIN



TA5FS SERIES 5 PIN



TA6FS SERIES 6 PIN



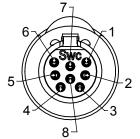
TA7FS SERIES 7 PIN

STRAIN RELIEF

CABLE CLAMP

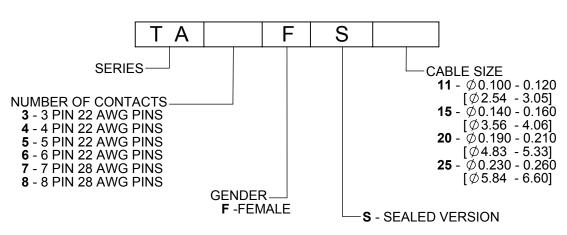
INSULATOR

HANDLE

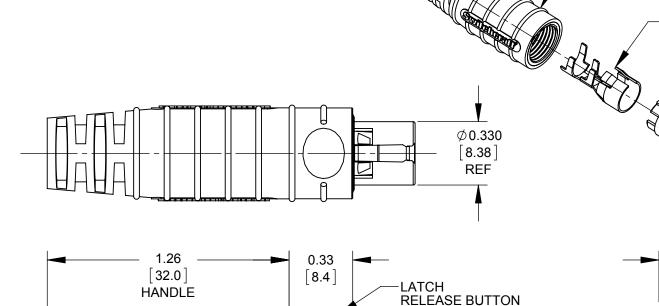


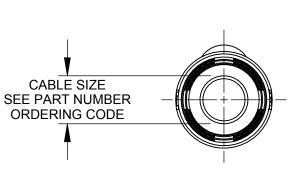
TA8FS SERIES 8 PIN

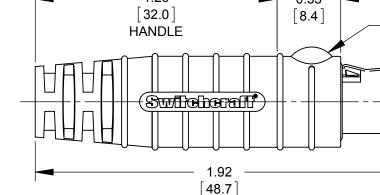
AS VIEWED FROM FRONT MATING SIDE

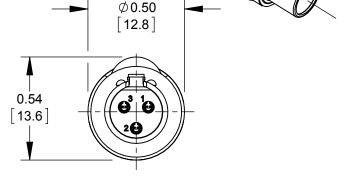


PART NUMBER ORDERING CODE









TA3FS SHOWN

(CUSTOMER DRAWING)

PIN & BASE ASSEMBLY

-FEMALE HOUSING WITH BUTTON SEAL BOOT

NOTES:

ATERIALS:
HOUSING - COPPER ALLOY, NICKEL PLATED
PIN CONTACTS - COPPER ALLOY, SILVER PLATED
LATCH BUTTON - RIGID THERMOPLASTIC, BLACK
PIN INSULATOR - RIGID THERMOPLASTIC, DARK BROWN
LATCH SPRING - COPPER ALLOY, NICKEL PLATED
CABLE CLAMP - STEEL, TIN PLATED
BUTTON SEAL BOOT - THERMOPLASTIC RUBBER, BLACK
INSERT MOLDED HANDLE - THERMOPLASTIC RUBBER OVER
RIGID THERMOPLASTIC, BLACK

2. THIS PRODUCT IS RoHS COMPLIANT.

				AJI	3110	/ W I N									
							THIS DRAWING DESCRIBES A DESIGN CONSIDERED PROPRIETARY IN NATURE, DEVELOPED AND MANUFACTURED BY SWITCHCRAFT INC. AND IS RELEASED ON A CONFIDENTIAL BASIS FOR IDENTIFICATION PURPOSES ONLY.								
						UNLESS OTHERWISE SPECIFIED	SIZE	W	WIDTH MU			LBS/M		TEMPER	₹
						1. ALL DIMENSIONS IN INCHES [mm]	FINISH SPEC No. FIRST USED ON SCALE				MATERIAL				
						- TWO PLACE DECIMALS ±0.02 [0.5]					SPEC No.				
															@
						- THREE PLACE DECIMALS ±0.005 [0.13]				2:1		7ife			\B\"
	В	27629	12-18-15	то	TJK		DATE DRAWN	BY	CHKD	APVD					
							1/29/13	AB	AB	TJK					
	Α	27552	8-14-15	ТО	TJK		1/29/13	AD	1/29/13	9-28-15		SHEET	1	OF 1	
	REV	ECO NUMBER	DATE	BY	APVD		NAME S	FΔIF	D TINI Q-	3	PART No.				REV
				I AI VD	DO NOT SCALE DRAWING					I т⊿	Δ FS S	ERI	FS	B	
REVISIONS						DO NOT SCALE DRAWING	FEMALE. ROHS				TA FS SERIES B				