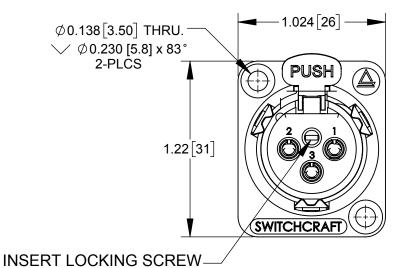
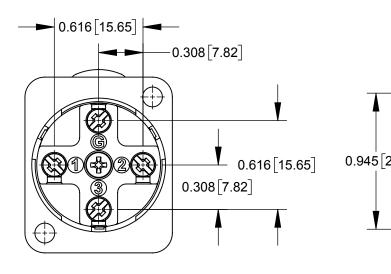
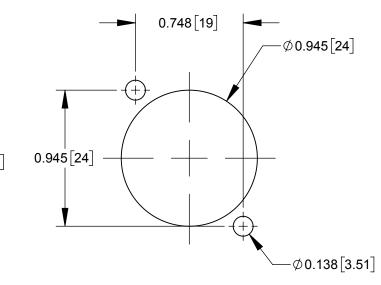


PART NUMBER	CONTACT PLATING	HOUSING FINISH
E3FSW	SILVER	SATIN NICKEL
E3FAUSW	GOLD	SATIN NICKEL
E3FBSW	SILVER	BLACK CHROME WITH CHEMICAL TREATMENT
E3FBAUSW	GOLD	BLACK CHROME WITH CHEMICAL TREATMENT

NOTE: ADD SUFFIX "EL" TO ABOVE PART NUMBERS FOR FIXED, NON-REMOVABLE CONNECTOR INSERT VERSION.







REAR (WIRING) VIEW

RECOMMENDED PANEL CUT-OUT

(CUSTOMER DRAWING)

## NOTES:

**SEE NOTE 4** 

1. MATERIAL:
SHELL - DIE CAST ZINC ALLOY, SATIN NICKEL OR BLACK CHROME FINISH
INSULATOR INSERT, TERMINAL COVER - THERMOPLASTIC
CONTACTS, TERMINAL POST - COPPER ALLOY, SILVER OR GOLD PLATED
LATCH RELEASE - STEEL, NICKEL PLATED
INSERT LOCKING CAM - DIE CAST ZINC ALLOY
SCREWS - STAINLESS STEEL

**FRONT VIEW** 

- 2. PLATING SPECIFICATIONS: SILVER PLATE: 0.000120" [0.0003mm] GOLD PLATE: 0.00002" [0.000508mm] GOLD OVER 0.0002" [0.00508mm] NICKEL
- 3. WIRING INSTRUCTIONS:
  TERMINALS ACCEPT 16 TO 26 AWG SOLID OR STRANDED WIRE CONDUCTORS.
  RECOMMENDED STRIP & TIN LENGTH: 0.188" [4.8mm] TO 0.218" [5.5mm].
  RECOMMENDED SCREW TERMINAL TORQUE: 2 in-lb [ 0.226 Nm] MAXIMUM.
- 4. CLOCKWISE TURNING OF LOCKING SCREW SECURES INSERT IN HOUSING, COUNTERCLOCKWISE TURNING RELEASES INSERT.

  DOES NOT APPLY TO NON-REMOVABLE INSERT VERSION CONNECTORS DENOTED BY SUFFIX "EL" IN THE PART NUMBER.
- 5. THESE PRODUCTS ARE RoHS COMPLIANT.

