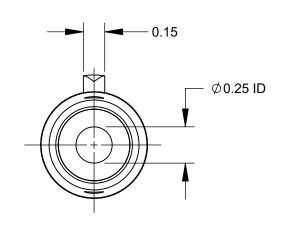
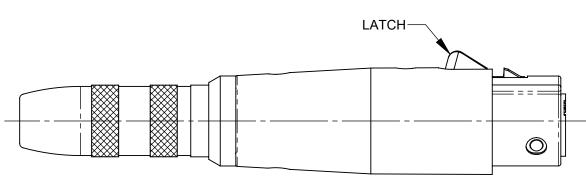


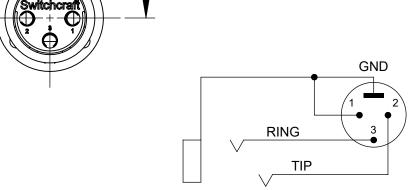
**←** Ø0.74 **←** 

**POLARIZED** 

**BOSS** 







## **SCHEMATIC**

## NOTES:

1. MATERIALS: **EXTENSION JAX ASSEMBLY:** HOUSING & BUSHING - COPPER ALLOY, BRIGHT NICKEL INSULATOR - THERMOPLASTIC, NATURAL **INSULATING WASHER - PHENOLIC** TIP AND RING SPRINGS - SPECIAL COPPER ALLOY, POLISHED **GROUND CLIP - SPECIAL COPPER ALLOY** 

FEMALE XLR SUB-ASSEMBLY: SHELL - STAINLESS STEEL INSULATOR - THERMOPLASTIC, GREEN CONTACTS - SPECIAL COPPER ALLOY, SILVER PLATED CONTACT FINGER - SPECIAL COPPER ALLOY, BRIGHT NICKEL LATCH - ZINC ALLOY, NICKEL PLATED SCREW - STAINLESS STEEL

ADAPTER HOUSING - ZINC ALLOY, SATIN NICKEL TUBULAR INSULATOR - MYLAR SCREWS - STEEL ALLOY, BRIGHT NICKEL

- $\langle B \rangle$ 2. SHIPPED WIRED AND ASSEMBLED.
  - 3. USES LEAD-FREE SOLDER.
  - 4. THIS ASSEMBLY IS ROHS COMPLIANT.

## (CUSTOMER DRAWING)

						THIS DRAWING DESCRIBES A DESIGN CONSIDERED PROPRIETARY IN NATURE, DEVELOPED AND MANUFACTURED BY SWITCHCRAFT INC. AND IS RELEASED ON A CONFIDENTIAL BASIS FOR IDENTIFICATION PURPOSES ONLY.									
					UNLESS OTHERWISE SPECIFIED	SIZE	W	/IDTH	MULT		LBS/M		TEM	PER	
					1. ALL DIMENSIONS IN INCHES	FINISH				MATERIAL					
					- TWO PLACE DECIMALS +0.02	SPEC No.				SPEC No.					
					- THREE PLACE DECIMALS ±0.005	FIRST U	FIRST USED ON *				7777				-∏®
E	27584	10-8-15	ТО	TJK		DATE DRAWN	BY	CHKD	APVD			jll			$\prod$
	20000	0.45.07	то.	T 11/		10-21-15	то	TO	TJK						
	26232	2-15-07	ТО	TJK		10 21-10		10-21-15	10-21-15		SHEET	1	OF	1	
RE	V ECO NUMBER	DATE	BY	APVD		NAME FEMALE XLR TO Ø 0.25				PART No					REV
	REVISIO	NS			DO NOT SCALE DRAWING	EXTENSION JACK WIRED, RoHS				383AWX					В